



# **Investor Presentation**

September 2016



















Grupo Aval Acciones y Valores S.A. ("Grupo Aval") is an issuer of securities in Colombia and the United States, registered with Colombia's National Registry of Shares and Issuers (Registro Nacional de Valores y Emisores) and the United States Securities and Exchange Commission. As such, it is subject to the control of the Superintendency of Finance and compliance with applicable U.S. securities regulation as a "foreign private issuer" under Rule 405 of the U.S. Securities Act of 1933. Grupo Aval is a not a financial institution and is not supervised or regulated as a financial institution in Colombia. This is a presentation of general background information about Grupo Aval Acciones y Valores S.A. and its subsidiaries ("Grupo Aval"), as of the date of the presentation. It is information in summary form and does not purport to be complete. No representation or warranty, express or implied, is made concerning, and no reliance should be placed on, the accuracy, fairness or completeness of this information. Recipients of this document are responsible for the assessment and use of the information provided herein. Grupo Aval will not have any obligation to update the information herein and shall not be responsible for any decision taken by investors in connection with this document. The content of this document is not intended to provide full disclosure on Grupo Aval or its affiliates.

This presentation may contain certain forward-looking statements and information relating to Grupo Aval that reflects the current views and/or expectations of Grupo Aval and its management with respect to its performance, business and future events. Forward looking statements include, without limitation, any statement that may predict, forecast, indicate or imply future results, performance or achievements, and may contain words like "believe," "may," "will," "estimate," "continue," "anticipate," "intend," "expect" or any other words or phrases of similar meaning. Such statements are subject to a number of risks, uncertainties and assumptions. Estimates and forward-looking statements are mainly based on our current expectations and estimates on projections of future events and trends, which affect or may affect our businesses and results of operations. Factors that may cause actual results to differ materially from those expressed in the forward-looking statements in this presentation include, among others: changes in Colombian, Central American, regional and international business and economic, political or other conditions; developments affecting Colombian and international capital and financial markets; government regulation and tax matters and developments affecting our company and industry; increases in defaults by our customers; increases in goodwill impairment losses; decreases in deposits, customer loss or revenue loss; increases in provisions for contingent liabilities; our ability to sustain or improve our financial performance; increases in inflation rates; changes in interest rates which may, among other effects, adversely affect margins and the valuation of our treasury portfolio; decreases in the spread between investment yields and implied interest rates in annuities; movements in exchange rates; competition in the banking and financial services, credit card services, insurance, asset management, pension fund administration and related industries; adequacy of risk management procedures and credit

Any forward-looking statement contained in this presentation reflects the current views of Grupo Aval with respect to future events, and it assumes no obligation to publicly update or revise these forward-looking statements for any reason, or to update the reasons why actual results could differ materially from those anticipated in these forward-looking statements, even if new information becomes available in the future, except as otherwise required by applicable law. The market and competitive position data, including market forecasts and statistical data, used throughout this presentation was obtained from internal surveys, market research, independent consultant reports, publicly available information, governmental agencies and industry publications. Although we have no reason to believe that any of this information or these reports are inaccurate in any material respect, we have not independently verified such data. Grupo Aval and its shareholders do not make any representation as to the accuracy of such information.

Balance sheet and statement of income data included in this presentation for the year ended December 31, 2013 and previous years, reflects unconsolidated information under Colombian Banking GAAP or U.S. GAAP, as applicable. Consolidated Financial information of Grupo Aval for the years 2015 and 2014 has been prepared under IFRS as issued by IASB. Unconsolidated information of our subsidiaries, combined information of Grupo Aval and comparative disclosures of our financial and operating performance for the years 2016, 2015 and 2014 against that of our competitors in Colombia has been prepared under IFRS as applicable under Colombian regulations reported to the Superintendency of Finance. Comparative disclosures of our financial and operating performance against that of our competitors in Central America are based on public information available in each of the countries' financial superintendency.

Because of our recent migration to IFRS and recent implementation of IFRS accounting principles, the unaudited consolidated financial information for the 2016, and the comparative information for the relevant unaudited consolidated periods of 2015 presented herein, may be subject to further amendments. Our banking subsidiaries report unconsolidated financial data to the Superintendency of Finance; however, Grupo Aval, as a holding company, is not required to report such unconsolidated data. Unless otherwise indicated or the context otherwise requires, market share and other data comparing our performance and that of our competitors reflects the unconsolidated results of our banking subsidiaries, Sociedad Administradora de Fondos de Pensiones y Cesantías Porvenir S.A. ("Porvenir") and Corporación Financiera Colombiana S.A. ("Corficolombiana"). Aggregate or Combined data throughout this document pertaining to Grupo Aval reflects the summation of unconsolidated results of our banking subsidiaries. Grupo Aval has been granted the IR Recognition by the Colombian Securities Exchange (Bolsa de Valores de Colombia S.A). This is not a certification of the registered securities or the solvency of the issuer. Also, does not imply an opinion on the quality and accuracy of the content, it only denotes a verification of the existence of the information on the website of the issuer. When applicable, in this report we refer to billions as thousands of millions. Unless otherwise indicated, certain Colombian peso amounts are translated into U.S. dollars at the representative market rates as computed and certified by the Superintendency of Finance of Ps 2,919.01 as of June 31, 2016.



# **>>>>>**

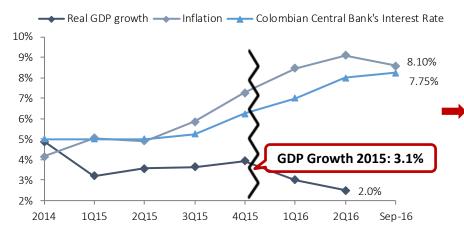
# The Colombian economy is adjusting to a new macro-economic scenario (1/2)

## Expected Real GDP Growth - Real GDP CAGR '15-'18E



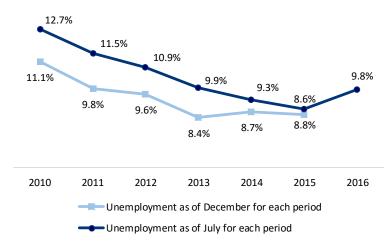
Source: IMF's WEO as of April 2016 and available information on July's update (1) Includes the 189 countries which report to the IMF

## **Strict Monetary Policy**



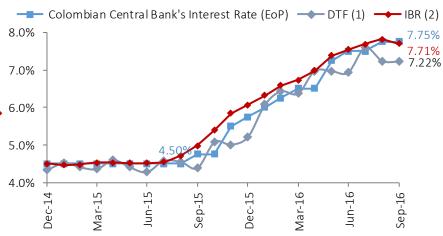
Source: Banco de la República de Colombia, and DANE.

# Unemployment



Source: DANE, and Banco de la República de Colombia

#### **Central Bank, DTF and IBR Rates**



Source: Banco de la República de Colombia.

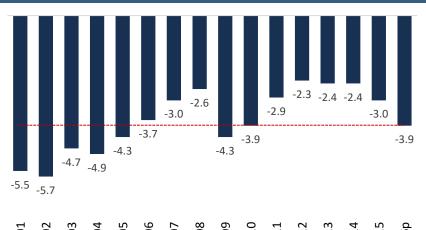
Note: The DTF rate is a benchmark interest rate that represents the financial system's average rate for 90-day term deposits;  $^{(1)}$  End of period DTF rate;  $^{(2)}$  End of period 3-month interbank (IBR) rate





# The Colombian economy is adjusting to a new macro-economic scenario (2/2)

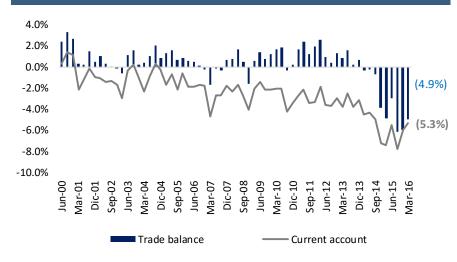
#### Colombian Government Fiscal Deficit (% of GDP)



2001 2002 2003 2004 2005 2006 2007 2009 2010 2011 2012 2013

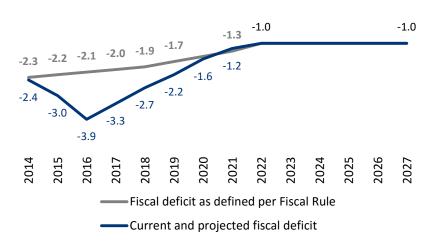
Source: Banrep and Ministry of Finance

#### Current Account (% GDP, quarterly not seasonally adjusted)



Source: Grupo Aval calculations based on public information from DANE and Banco de la República de Colombia

## Current and Projected Fiscal Deficit vs. Fiscal Rule (% of GDP)



- The Government expects that the ratio of Fiscal Deficit/ GDP will return to the levels defined by the Fiscal Rule by 2021.
- Recent data suggests that the current account deficit
  has passed its worst levels as the trade balance deficit
  has started to ease driven by a decline in imported
  goods.

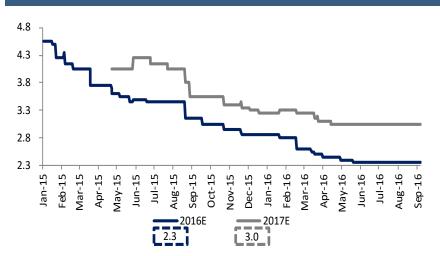


Source: Ministry of Finance. Projections according to 2016 mid-term fiscal framework.



# 2016 has proven to be a challenging year and 2017 is expected to show some improvement

# **Real GDP Growth (%) Forecasts**

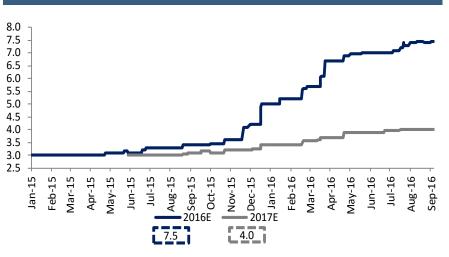


Source: Bloomberg Consensus

#### Colombian Peso vs WTI US\$/barrel



Inflation Expectations (%)



Source: Bloomberg Consensus

## Colombian Peso vs Emerging markets' currencies (100=Jan, 2015)



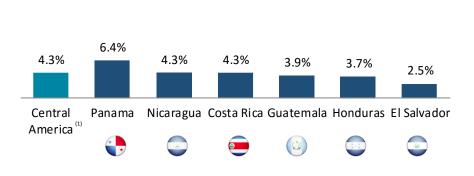
Source: Bloomberg





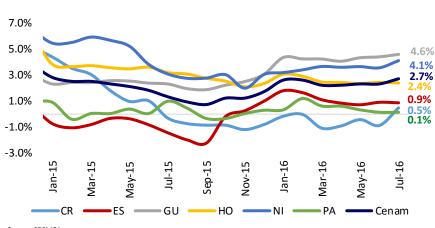
# Central American countries continue to have a robust growth outlook, set to benefit from positive momentum in the US economy

#### Promising Growth Outlook - Real GDP CAGR '15-'18E



Source: IMF WEO Apr-16; (1) Aggregate growth of all the Central American countries

# Inflation per Country

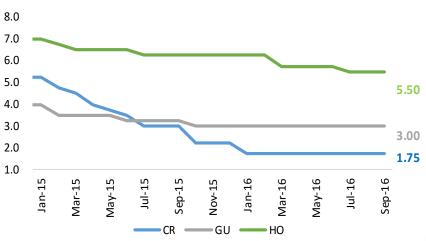


Source: SECMCA

#### **Regional Exchange Rates**



## **Central Banks' Interest Rates**



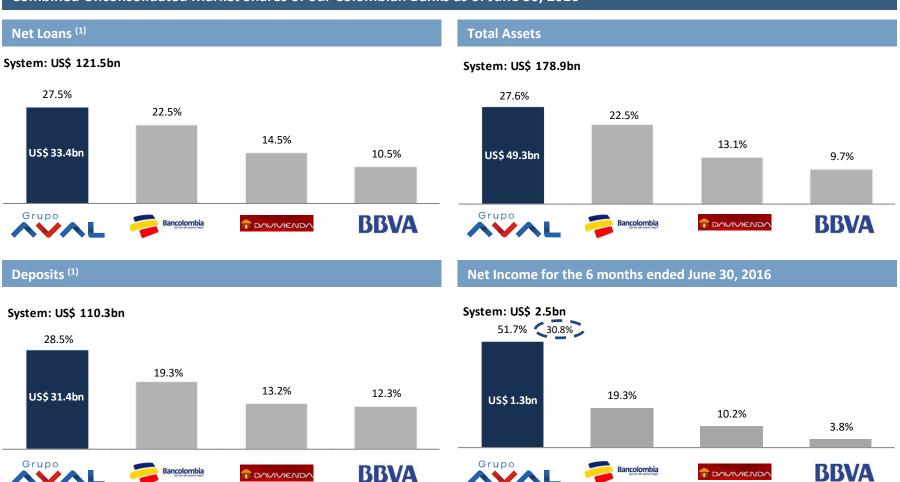
Source: SECMCA





# Grupo Aval continues to be a clear leader in the Colombian market





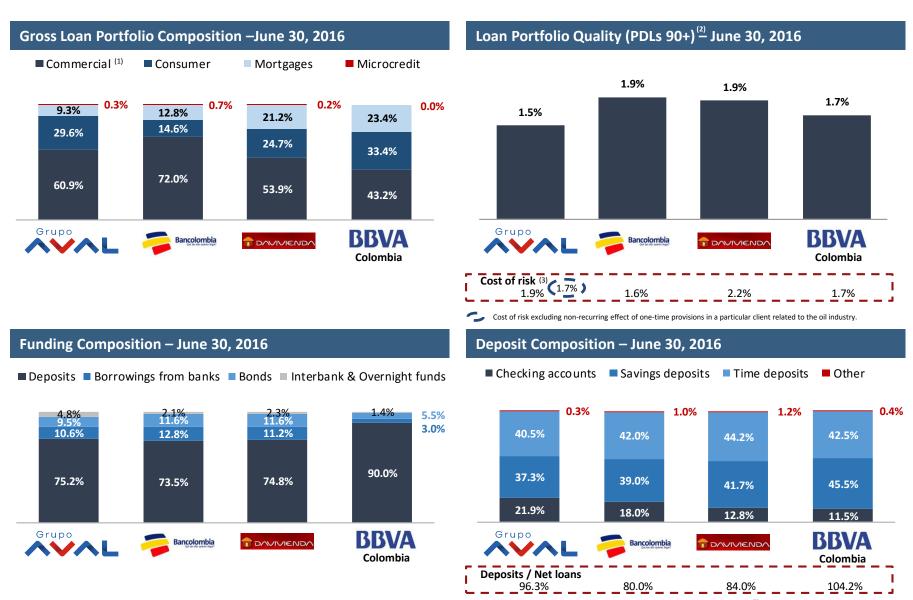
Source: Unconsolidated information under IFRS filed with the Colombian Superintendency of Finance and published monthly; as of June 30, 2016. System: Sum of banks. Grupo Aval is the sum of Banco de Bogotá, Banco de Occidente, Banco Popular and Banco AV Villas. Figures were converted with the representative market rates as computed and certified by the Superintendency of Finance of Ps 2,919.01 as of June 30, 2016. [1] Figures refer to net loans and leases excluding interbank & overnight funds for comparative purposes; Deposits are calculated as checking accounts, savings accounts and time deposits.







# Grupo Aval remains a strong competitor among its peers



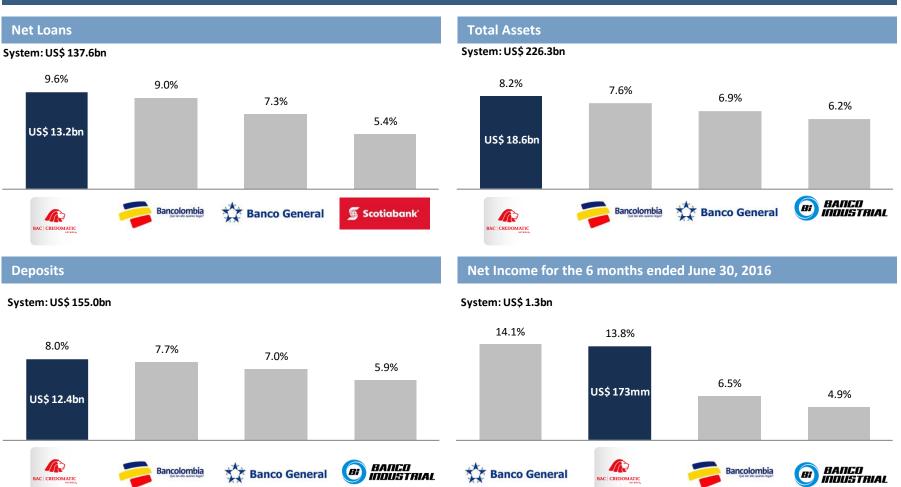
Source: Consolidated figures based on company filings as of June 30, 2016. Figures were converted with the representative market rates as computed and certified by the Superintendency of Finance Ps 2,919.01 as of June 30, 2016. (1) Includes interbank & overnight funds and others; (2) PDLs 90+ as reported in consolidated figures, except for BBVA which refers to loan capital 90+ days past due on an unconsolidated basis as reported to the Superintendence of Finance. For Grupo Aval, +90 days PDLs would have been 1.8% when including interest accounts receivable; (3) Calculated as 6-month Impairment loss net of recoveries of charged-off assets divided by Average gross loans excluding interbank and overnight funds (total loans at the end of the period plus total loans at the end of the prior period, divided by two)





# Through BAC Credomatic, Grupo Aval is the largest and one of the most profitable regional players in Central America



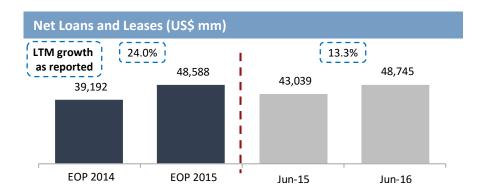


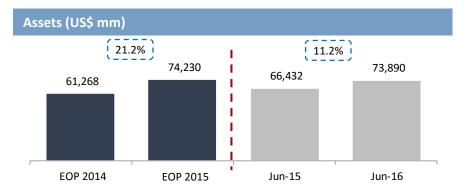
Source: Company filings. Calculated based on publicly disclosed data aggregated from the local superintendencies of Costa Rica, Honduras, El Salvador, Guatemala, Nicaragua and Panama. BAC Credomatic's net income reflects BAC Credomatic International's results, since it acts as the regional holding company in Panama. Market share is determined based on the sum of each bank's operations in the aforementioned countries. Bancolombia includes Banistmo (Panama), Bancolombia (Panama), Grupo Agromercantil (Guatemala) and Banco Agricola (Salvador).

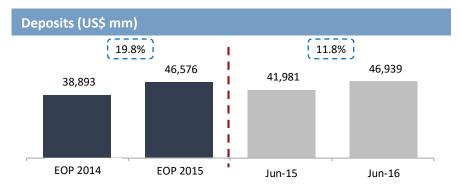


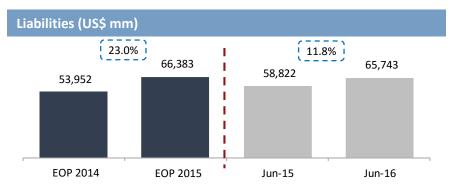


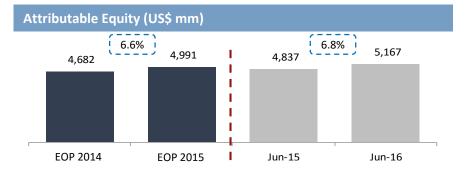
# Grupo Aval's track record of consolidated results (1/2)

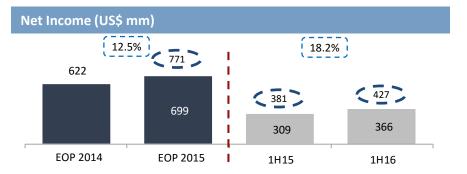








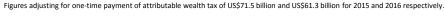




Source: Company filings. Consolidated results of Grupo Aval. All figures were converted with the representative market rate as computed and certified by the Superintendency of Finance of Ps 2,919.01 as of June 30, 2016, to maintain comparability.

(1) Net income includes US\$71.5 billion and US\$61.3 billion of attributable wealth tax paid during 1Q15 and 1Q16, respectively.

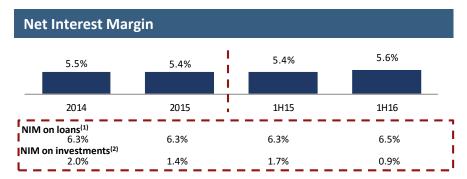








# Grupo Aval's track record of consolidated results (2/2)



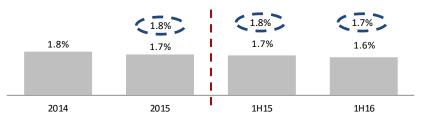
NIM calculated as Net interest income divided by total average interest-earning assets (for 2014 and 2015 according to 20-F and for semesters total interest-earning assets at 4Q15, 1Q16 and 2Q16, divided by three)

## **Efficiency and Cost to Assets**



Efficiency and Cost to assets: Calculated as operating expenses before depreciation and amortization divided by total operating income for efficiency and divided by average total assets (for 2014 and 2015 according to 20-F and for semesters total assets at 4Q15, 1Q16 and 2016, divided by three) for cost to assets. Both calculation exclude the full wealth tax from operating expenses.

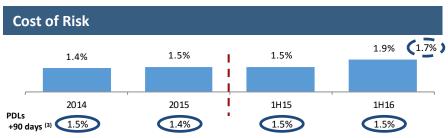
#### **ROAA**




Calculated as income before non-controlling interest divided by average assets (for 2014 and 2015 according to 20-F and for semesters sum of total assets at 4Q15, 1Q16 and 2Q16, divided by three).

# 25.2% 26.1% 25.7% 25.4% 25.4% 2014 2015 1H15 1H16

Fee Income ratio: net fee income divided by total operating income before net provisions excluding other operating income



Cost of Risk: Impairment loss net of recoveries of charged-off assets divided by Average gross loans excluding interbank and overnight funds (for 2014 and 2015 according to 20-F and for semesters average gross loans at 4Q15, 1Q16 and 2Q16, divided by three)





Calculated as net income divided by average equity attributable to owners of the parent company (for 2014 and 2015 according to 20-F and for semesters equity attributable to owners of the parent company at 4Q15, 1Q16 and 2Q16, divided by three).

Source: Company filings. (3) Net Interest Income on Loans to Average loans and financial leases; (2) Net Interest income on fixed income securities, net trading income from equity and fixed income investment securities held for trading through profit and on interbank and overnight funds to Average securities and Interbank and overnight funds; (3) PDLs +90 days exclude interest accounts receivable, when including them quality would be 1.7%, 1.7%, 1.8% and 1.8% for the reported periods.

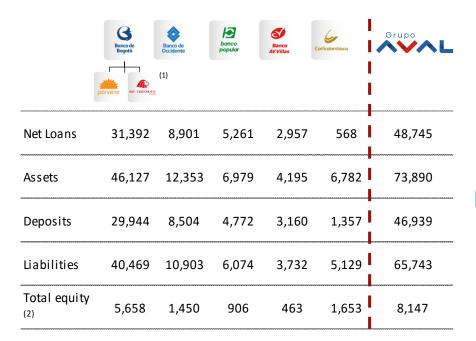
Figures adjusting for one-time payment of attributable wealth tax of US\$71.5 billion and US\$91.7 (for ROAA) for 2015 and 2016 respectively. Cost of risk and charge-offs excluding non-recurring effect of one-time provisions in a particular client related to the oil industry.

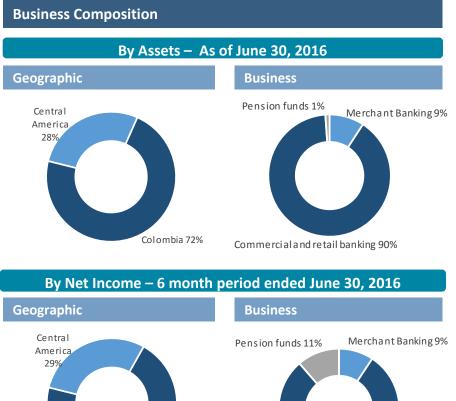




# Grupo Aval's diverse sources of value generation

## Key Figures US\$ mm (As of June 30, 2016)





Colombia 71%

Source: Unaudited company filings under IFRS. (1) Companies that consolidate into Banco de Bogotá; (2) Includes attributable equity and minority interest; Figures were converted with the representative market rates as computed and certified by the Superintendency of Finance of Ps 2,919.01 as of June 30, 2016.

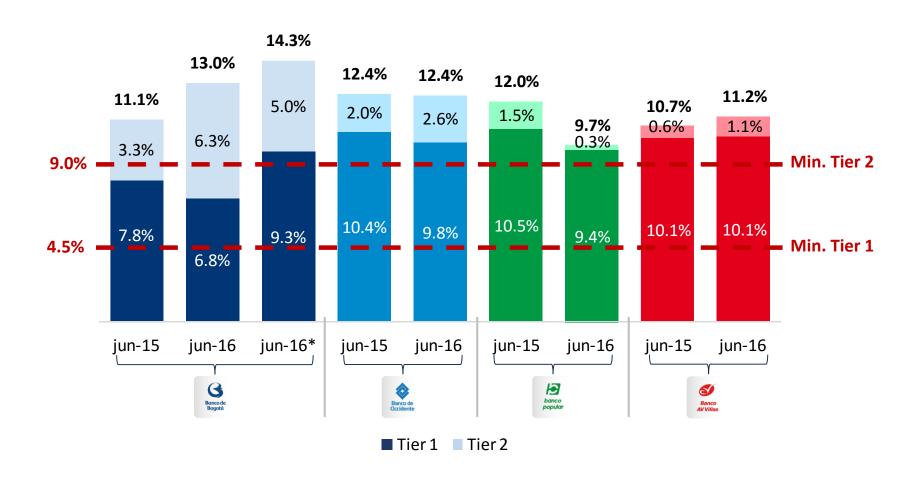


Commercial and retail banking 79%



# Recent evolution of our banks' consolidated solvency ratios

## **Consolidated Solvency Ratios of our Banks**



Source: Consolidated figures based on company filings.

<sup>(\*)</sup> Banco de Bogotá's pro-forma solvency ratio as estimated after the general shareholders meeting approves the capitalization of the extraordinary Ps. 2.2 trillion gain derived from the deconsolidation of Corficolombiana plus the capitalization of at least 50% of the recurring net income of the first semester of 2016.



